Pop-Facts® Demographic Snapshot | Housing & Households



Trade Area: Sand Springs, OK (city)

Total Population: 20,526 | Total Households: 7,931

	Cou	nt %
2021 Est. Households by Household Type		
Family Households	5,68	0 71.62
NonFamily Households	2,25	1 28.38
2021 Est. Group Quarters Population		
2021 Est. Group Quarters Population	17	2 0.84
2021 HHs By Ethnicity, Hispanic/Latino		
2021 HHs By Ethnicity, Hispanic/Latino	22	25 2.84
2021 Est. Family HH Type by Presence of Own Child.		
Married Couple Family, own children	1,73	30.48
Married Couple Family, no own children	2,49	
Male Householder, own children	21	
Male Householder, no own children	16	
Female Householder, own children	61	
Female Householder, no own children	46	
2021 Est. Households by Household Size		0.10
1-Person Household	1,94	7 24.55
2-Person Household	2,62	
3-Person Household	2,02 1,44	
4-Person Household		
5-Person Household	1,14 50	
6-Person Household	17	
7-or-more-person		1.08
2021 Est. Average Household Size		- 2.57
2021 Est. Households by Number of Vehicles		-
No Vehicles	36	
1 Vehicle	2,48	
2 Vehicles	3,18	
3 Vehicles	1,34	
4 Vehicles	41	
5 or more Vehicles	13	
2021 Est. Av erage Number of Vehicles		- 1.90
2021 Est. Occupied Housing Units by Tenure		
Housing Units, Owner-Occupied	5,84	
Housing Units, Renter-Occupied	2,08	5 26.29
2021 Owner Occ. HUs: Avg. Length of Residence		
2021 Owner Occ. HUs: Avg. Length of Residence		- 16.30
2021 Renter Occ. HUs: Avg. Length of Residence		
2021 Renter Occ. HUs: Avg. Length of Residence		- 6.60
2021 Est. Owner-Occupied Housing Units by Value		
Value Less Than \$20,000	15	
Value \$20,000 - \$39,999	12	3 2.10
Value \$40,000 - \$59,999	17	0 2.91
Value \$60,000 - \$79,999	31	2 5.34
Value \$80,000 - \$99,999	56	
Value \$100,000 - \$149,999	1,46	
Value \$150,000 - \$199,999	1,25	
Value \$200,000 - \$299,999	94	
Value \$300,000 - \$399,999	43	
Value \$400,000 - \$499,999	22	
Value \$500,000 - \$749,999	10	
Value \$750,000 - \$749,333 Value \$750,000 - \$999,999		8 0.31
Value \$1,000,000 - \$555,555 Value \$1,000,000 - \$1,499,999		9 0.50
Value \$1,500,000 - \$1,499,999 Value \$1,500,000 - \$1,999,999		6 0.10
		2 0.03
Value \$2,000,000 or more		
2021 Est. Median All Owner-Occupied Housing Value		- 154,355.69
Benchmark: USA	© 2021 Claritas LLC, All rights reserved, Source: ©Claritas, LLC, 2021, (https://claritas.eas	notlight com/Spotlight/About/3/2021)

Benchmark: USA

© 2021 Claritas, LLC. All rights reserved. Source: ©Claritas, LLC 2021. (https://claritas.easpotlight.com/Spotlight/About/3/2021)

Pop-Facts® Demographic Snapshot | Housing & Households



Trade Area: Sand Springs, OK (city)

Total Population: 20,526 | Total Households: 7,931

	Count	%
2021 Est. Housing Units by Units in Structure	Count	70
1 Unit Attached	193	2.22
1 Unit Detached	6.797	78.31
2 Units	160	1.84
3 to 4 Units	207	2.38
5 to 19 Units	409	4.71
20 to 49 Units	121	1.39
50 or More Units	152	1.75
Mobile Home or Trailer	602	6.94
Boat, RV. Van. etc.	39	0.45
	39	0.43
2021 Est. Housing Units by Year Structure Built Built 2014 or Later	461	5.31
Built 2010 to 2013	285	3.28
Built 2000 to 2009	878	10.12
Built 1990 to 1999	1,140	13.13
Built 1980 to 1989	1,199	13.81
Built 1970 to 1979	1,579	18.19
Built 1960 to 1969	981	11.30
Built 1950 to 1959	1,254	14.45
Built 1940 to 1949	397	4.57
Built 1939 or Earlier	506	5.83
2021 Housing Units by Year Structure Built		
2021 Est. Median Year Structure Built	<u>-</u>	1,977.58
2021 Est. Households by Presence of People Under 18		
2021 Est. Households by Presence of People Under 18	2,886	36.39
Households with 1 or More People under Age 18		
Married Couple Family	1,892	65.56
Other Family, Male Householder	243	8.42
Other Family, Female Householder	728	25.23
NonFamily Household, Male Householder	16	0.55
NonFamily Household, Female Householder	7	0.24
2021 Est. Households with No People under Age 18		
Households with No People under Age 18	5,045	63.61
Households with No People under Age 18		
Married Couple Family	2,334	46.26
Other Family, Male Householder	130	2.58
Other Family, Female Householder	349	6.92
NonFamily, Male Householder	349	
	905	17.94
NonFamily, Female Householder		

Benchmark: USA

© 2021 Claritas, LLC. All rights reserved. Source: ©Claritas, LLC 2021 . (https://claritas.easpotlight.com/Spotlight/About/3/2021)

Pop-Facts® Demographics | Population Quick Facts



Trade Area: Sand Springs, OK (city)

	Total	%
2021 Est. Population by Age		
Age 0 - 4	1,358	6.62
Age 5 - 9	1,406	6.85
Age 10 - 14	1,415	6.89
Age 15 - 17	879	4.28
Age 18 - 20	795	3.87
Age 21 - 24	1,023	4.98
Age 25 - 34	2,756	13.43
Age 35 - 44	2,522	12.29
Age 45 - 54	2,437	11.87
Age 55 - 64	2,455	11.96
Age 65 - 74	1,982	9.66
Age 75 - 84	1,067	5.20
Age 85 and over	431	2.10
Age 16 and over	16,062	78.25
Age 18 and over	15,468	75.36
Age 21 and over	14,673	71.48
Age 65 and over	3,480	16.95
Median Age		37.44
Av erage Äge		38.90
2021 Est. Population by Single-Classification Race		
White Alone	16,250	79.17
Black/African American Alone	547	2.67
American Indian/Alaskan Native Alone	2,052	10.00
Asian Alone	181	0.88
Native Hawaiian/Pacific Islander Alone	2	0.01
Some Other Race Alone	235	1.15
Two or More Races	1,259	6.13
2021 Est. Population by Ethnicity (Hispanic or Latino)		
Hispanic/Latino	891	4.34
Not Hispanic/Latino	19,635	95.66
2021 Est. Population by Sex		
Male	9,866	48.07
Female	10,660	51.93

Benchmark: USA

© 2021 Claritas, LLC. All rights reserved. Source: ©Claritas, LLC 2021. (https://claritas.easpotlight.com/Spotlight/About/3/2021)

Pop-Facts® Demographics | Housing & Household



Trade Area: Sand Springs, OK (city)

Population: 20,526 | Households: 7,931

MEDIAN AGE OF HOUSEHOLDER

53

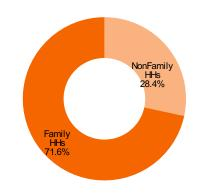
Index: 100

PRESENCE OF CHILDREN*



36.4% Index: 108

HOUSEHOLD TYPE



HOUSING TENURE



73.7% Index: 113

^

26.3%

Rent Index: 75

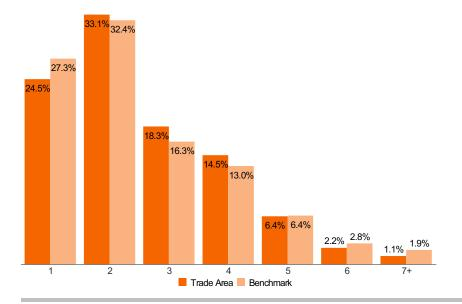
AGE OF HOUSING**



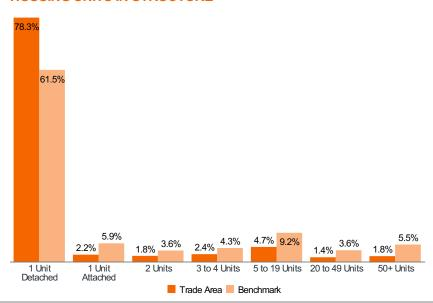
39 - 48 years old

% Comp:**18.2** Index: **127**

HOUSEHOLD SIZE



HOUSING UNITS IN STRUCTURE



Benchmark: USA

© 2021 Claritas, LLC. All rights reserved. Source: ©Claritas, LLC 2021. (https://claritas.easpotlight.com/Spotlight/About/3/2021)

Index Colors:	<80	80 - 110	110+
middit daididi		000	1.0

^{*}Uses the variable "Households with people under age 18"

^{**}Chosen from percent composition ranking